

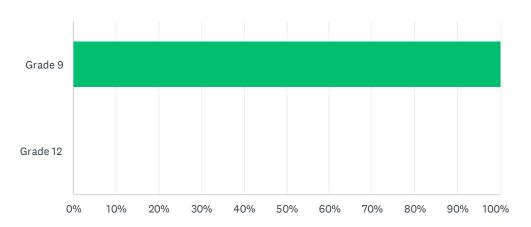
Q1 What school do you currently attend?

2022-23 EIPS Annual Feedback Survey: Students

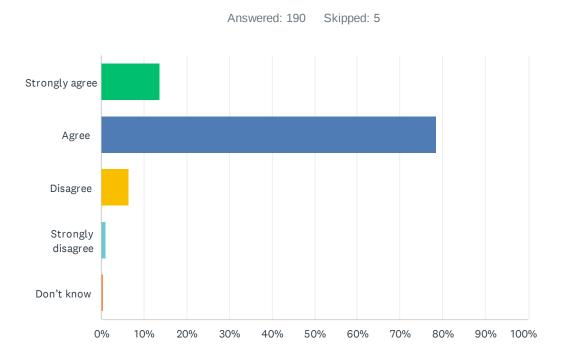
ANSWER CHOICES	RESPONSES	
Ardrossan Junior Senior High	0.00%	0
Bev Facey Community High	0.00%	0
Clover Bar Junior High	0.00%	0
F.R. Haythorne Junior High	100.00%	195
Fort Saskatchewan Christian	0.00%	0
Fort Saskatchewan High	0.00%	0
Fultonvale Elementary Junior High	0.00%	0
Lakeland Ridge	0.00%	0
Lamont High	0.00%	0
Next Step/Outreach	0.00%	0
Rudolph Hennig Junior High	0.00%	0
Salisbury Composite High	0.00%	0
Sherwood Heights Junior High	0.00%	0
SouthPointe School	0.00%	0
Strathcona Christian Academy Secondary	0.00%	0
Vegreville Composite High	0.00%	0
TOTAL		195

Q2 What grade are you currently in?

Answered: 195 Skipped: 0

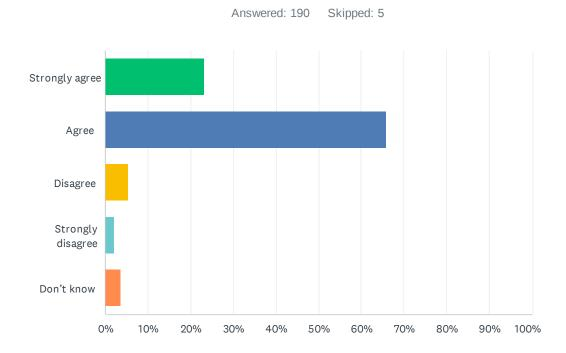


ANSWER CHOICES	RESPONSES	
Grade 9	100.00%	195
Grade 12	0.00%	0
TOTAL		195



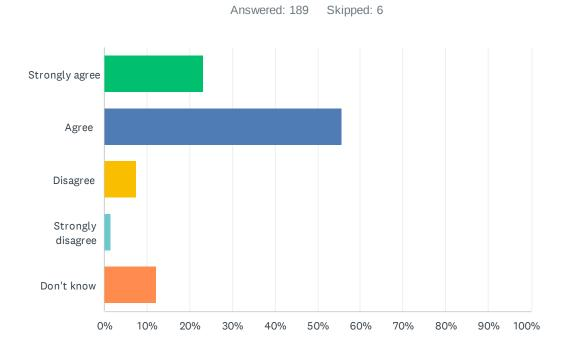
Q3 At school, my individual learning needs are met.

ANSWER CHOICES	RESPONSES	
Strongly agree	13.68%	26
Agree	78.42%	149
Disagree	6.32%	12
Strongly disagree	1.05%	2
Don't know	0.53%	1
TOTAL		190



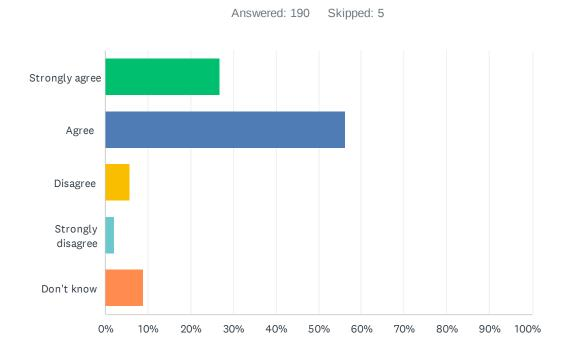
ANSWER CHOICES	RESPONSES	
Strongly agree	23.16%	44
Agree	65.79%	125
Disagree	5.26%	10
Strongly disagree	2.11%	4
Don't know	3.68%	7
TOTAL		190

Q4 At school, I'm encouraged to do my best.



ANSWER CHOICES	RESPONSES	
Strongly agree	23.28%	44
Agree	55.56%	105
Disagree	7.41%	14
Strongly disagree	1.59%	3
Don't know	12.17%	23
TOTAL		189

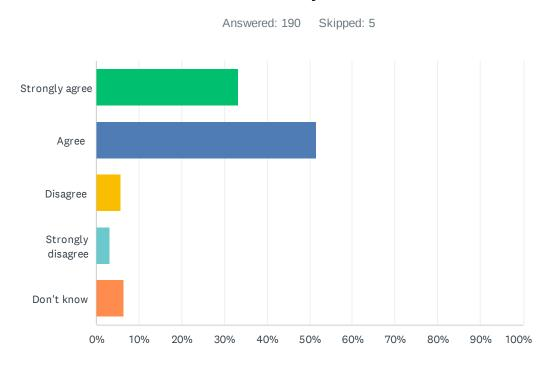
Q5 I'm demonstrating growth in literacy.



ANSWER CHOICES	RESPONSES	
Strongly agree	26.84%	51
Agree	56.32%	107
Disagree	5.79%	11
Strongly disagree	2.11%	4
Don't know	8.95%	17
TOTAL		190

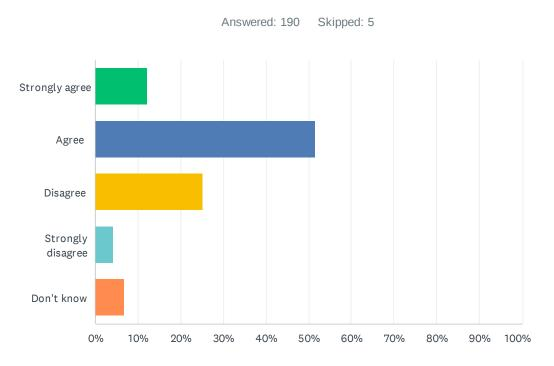
Q6 I'm demonstrating growth in numeracy.

Q7 I have an understanding of First Nations, Métis and Inuit culture and history.



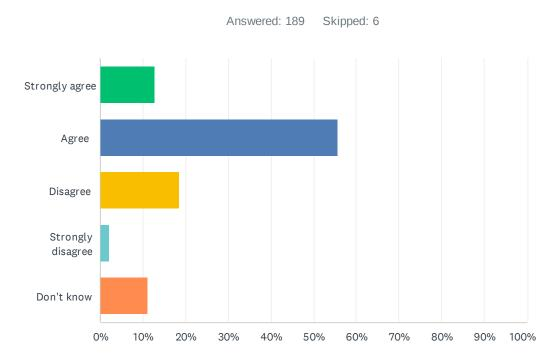
ANSWER CHOICES	RESPONSES	
Strongly agree	33.16%	63
Agree	51.58%	98
Disagree	5.79%	11
Strongly disagree	3.16%	6
Don't know	6.32%	12
TOTAL		190

Q8 I'm learning the knowledge, skills and attitudes necessary to be successful in life.



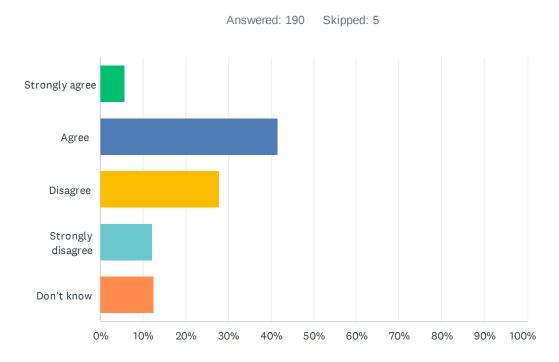
ANSWER CHOICES	RESPONSES	
Strongly agree	12.11%	23
Agree	51.58%	98
Disagree	25.26%	48
Strongly disagree	4.21%	8
Don't know	6.84%	13
TOTAL		190

Q9 I feel supported by my school as I prepare for life beyond high school.



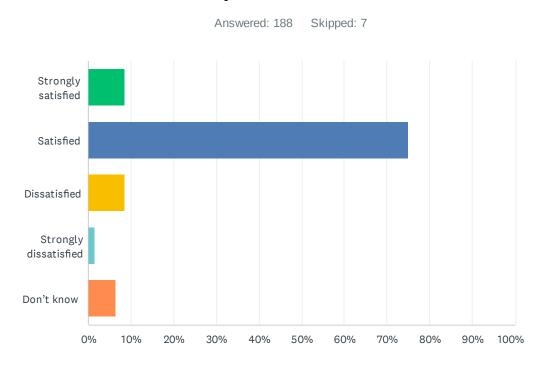
ANSWER CHOICES	RESPONSES
Strongly agree	12.70% 24
Agree	55.56% 105
Disagree	18.52% 35
Strongly disagree	2.12% 4
Don't know	11.11% 21
TOTAL	189

Q10 I find my school work interesting and am engaged in my learning.



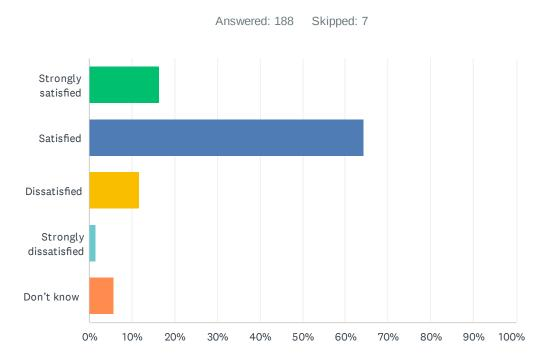
ANSWER CHOICES	RESPONSES
Strongly agree	5.79% 11
Agree	41.58% 79
Disagree	27.89% 53
Strongly disagree	12.11% 23
Don't know	12.63% 24
TOTAL	190

Q11 How satisfied are you with the quality of education you're receiving at your school?



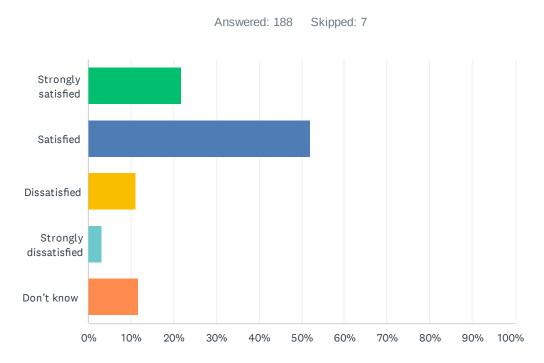
ANSWER CHOICES	RESPONSES	
Strongly satisfied	8.51%	16
Satisfied	75.00%	141
Dissatisfied	8.51%	16
Strongly dissatisfied	1.60%	3
Don't know	6.38%	12
TOTAL		188

Q12 How satisfied are you with the quality of teaching you're receiving?



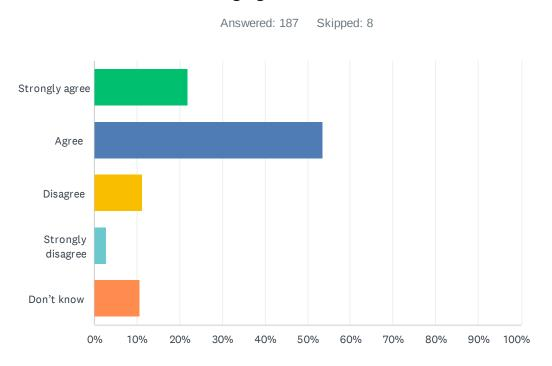
ANSWER CHOICES	RESPONSES
Strongly satisfied	16.49% 31
Satisfied	64.36% 121
Dissatisfied	11.70% 22
Strongly dissatisfied	1.60% 3
Don't know	5.85% 11
TOTAL	188

Q13 How satisfied are you with the leadership at your school?

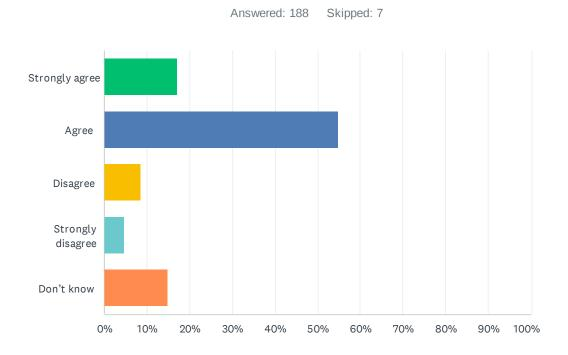


ANSWER CHOICES	RESPONSES
Strongly satisfied	21.81% 41
Satisfied	52.13% 98
Dissatisfied	11.17% 21
Strongly dissatisfied	3.19% 6
Don't know	11.70% 22
TOTAL	188

Q14 My school encourages students to be responsible, respectful and engaged citizens.



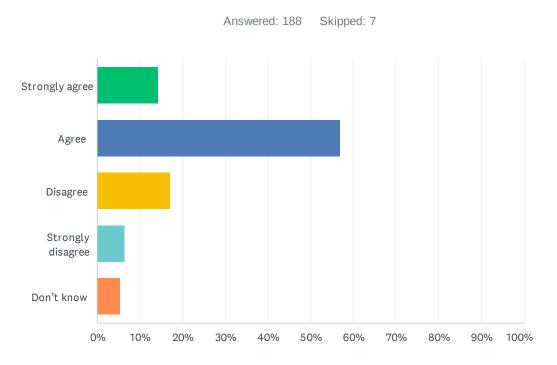
ANSWER CHOICES	RESPONSES	
Strongly agree	21.93%	41
Agree	53.48%	100
Disagree	11.23%	21
Strongly disagree	2.67%	5
Don't know	10.70%	20
TOTAL		187



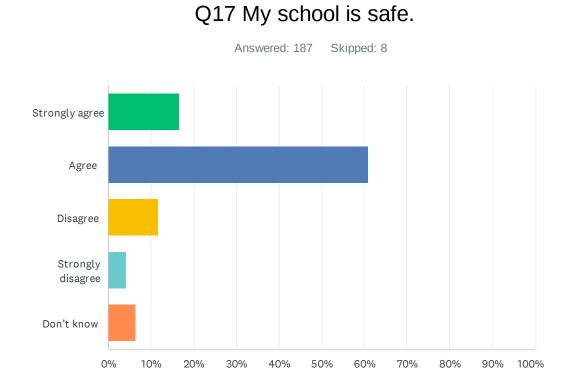
ANSWER CHOICES	RESPONSES	
Strongly agree	17.02%	32
Agree	54.79%	103
Disagree	8.51%	16
Strongly disagree	4.79%	9
Don't know	14.89%	28
TOTAL		188

Q15 The staff at my school care about me.

Q16 My school expects students to behave responsibly, and if not, they're dealt with fairly.

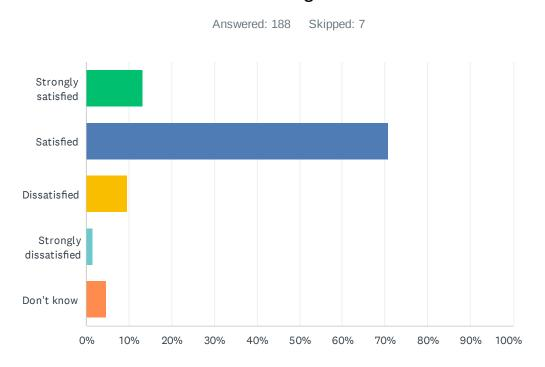


ANSWER CHOICES	RESPONSES	
Strongly agree	14.36%	27
Agree	56.91%	107
Disagree	17.02%	32
Strongly disagree	6.38%	12
Don't know	5.32%	10
TOTAL		188



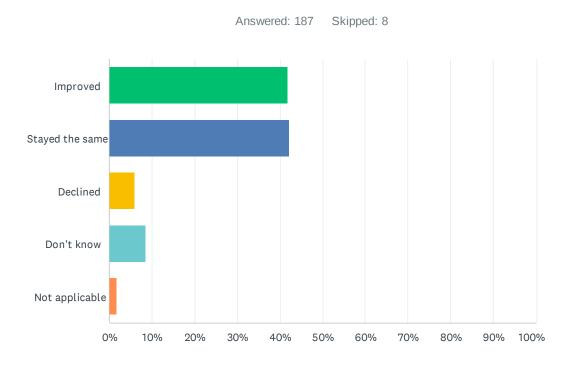
ANSWER CHOICES	RESPONSES
Strongly agree	16.58% 31
Agree	60.96% 114
Disagree	11.76% 22
Strongly disagree	4.28% 8
Don't know	6.42% 12
TOTAL	187

Q18 How satisfied are you with the resources available to support your learning?

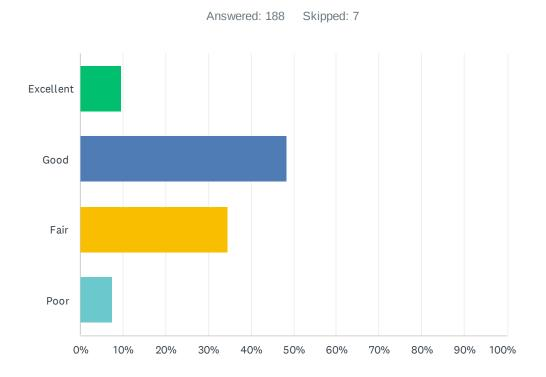


ANSWER CHOICES	RESPONSES	
Strongly satisfied	13.30%	25
Satisfied	70.74%	133
Dissatisfied	9.57%	18
Strongly dissatisfied	1.60%	3
Don't know	4.79%	9
TOTAL		188

Q19 In your opinion, has the quality of education you've experienced improved, stayed the same or declined in the past three years?



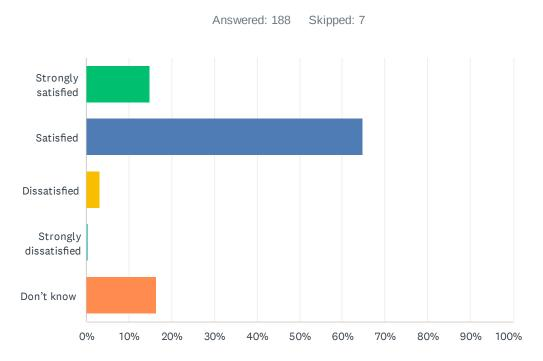
ANSWER CHOICES	RESPONSES
Improved	41.71% 78
Stayed the same	42.25% 79
Declined	5.88% 11
Don't know	8.56% 16
Not applicable	1.60% 3
TOTAL	187



Q20 How do you rate the physical condition of your school?

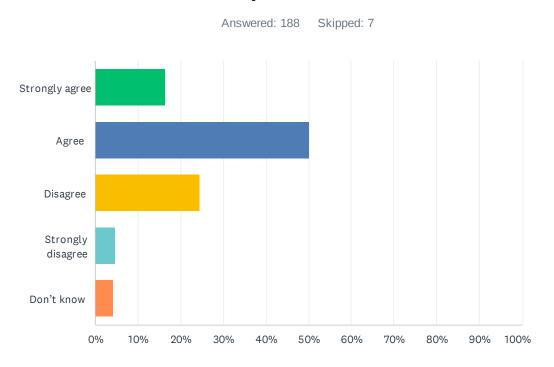
ANSWER CHOICES	RESPONSES	
Excellent	9.57%	18
Good	48.40%	91
Fair	34.57%	65
Poor	7.45%	14
TOTAL		188

Q21 How satisfied are you with the opportunities provided for your parents and caregivers to be involved in your education?Refer to the EIPS Parent Engagement overview for examples of involvement and engagement opportunities that help support student success.



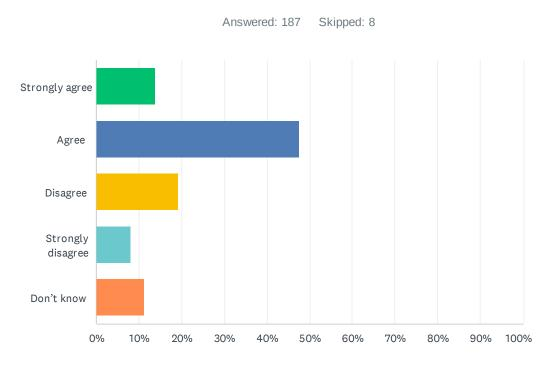
ANSWER CHOICES	RESPONSES	
Strongly satisfied	14.89%	28
Satisfied	64.89%	122
Dissatisfied	3.19%	6
Strongly dissatisfied	0.53%	1
Don't know	16.49%	31
TOTAL		188

Q22 Teachers keep me informed about my progress and achievement in my courses.



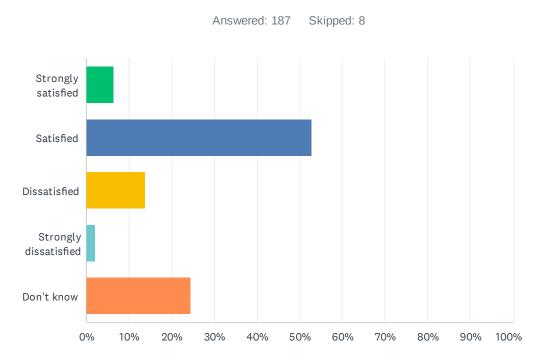
ANSWER CHOICES	RESPONSES	
Strongly agree	16.49%	31
Agree	50.00%	94
Disagree	24.47%	46
Strongly disagree	4.79%	9
Don't know	4.26%	8
TOTAL		188

Q23 I can openly and honestly communicate with teachers, staff and students at my school.



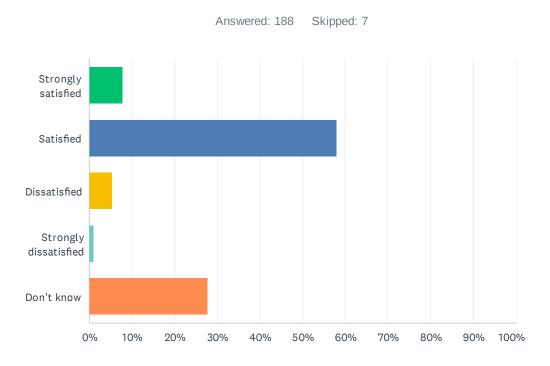
ANSWER CHOICES	RESPONSES	
Strongly agree	13.90%	26
Agree	47.59%	89
Disagree	19.25%	36
Strongly disagree	8.02%	15
Don't know	11.23%	21
TOTAL		187

Q24 How satisfied are you with the Division's commitment to engaging stakeholders—including students—about matters that affect decision-making and public education?



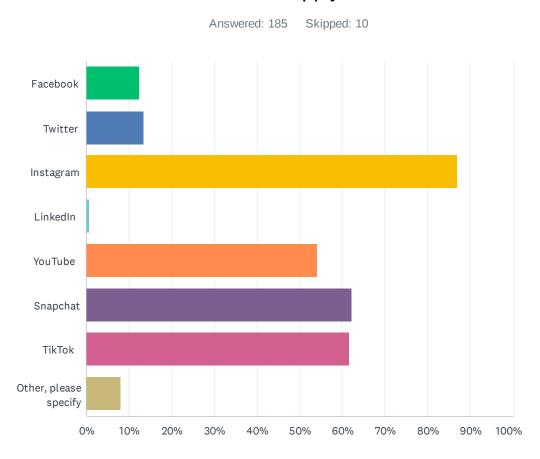
ANSWER CHOICES	RESPONSES
Strongly satisfied	6.42% 12
Satisfied	52.94% 99
Dissatisfied	13.90% 26
Strongly dissatisfied	2.14% 4
Don't know	24.60% 46
TOTAL	187

Q25 How satisfied are you with the Division's commitment to advocating for public education?



ANSWER CHOICES	RESPONSES	
Strongly satisfied	7.98%	15
Satisfied	57.98%	109
Dissatisfied	5.32%	10
Strongly dissatisfied	1.06%	2
Don't know	27.66%	52
TOTAL		188

Q26 The Division and schools often share news and information on social media. Which of the following social media platforms do you use? Check all that apply.



ANSWER CHOICES	RESPONSES	
Facebook	12.43%	23
Twitter	13.51%	25
Instagram	87.03%	161
LinkedIn	0.54%	1
YouTube	54.05%	100
Snapchat	62.16%	115
TikTok	61.62%	114
Other, please specify	8.11%	15
Total Respondents: 185		